

[Q42-Q56 Updated Oct-2023 Test Engine to Practice Test for C_THR92_2211 Exam Questions and Answers!



[Q42-Q56] Updated Oct-2023 Test Engine to Practice Test for C_THR92_2211 Exam Questions and Answers!



Updated Oct-2023 Test Engine to Practice Test for C_THR92_2211 Exam Questions and Answers! SAP Certified Application Associate - SAP SuccessFactors People Analytics: Reporting 2H/2022 Certification Sample Questions and Practice Exam

QUESTION 42

You have created a custom MDF object to track company car information. You need to be able to create story reports on the data of the custom MDF object.

What must you do to enable a custom MDF object to be listed in the Available Data section of Query Designer?

- * Create a Report Schema Configuration Entity Record.
- * Update the Report Object Configuration Entity record for the object and set it as a root report object.
- * Create a custom schema join using the Report Schema Join Manager tool.
- * Update the Report Object Configuration Entity record for the object and associate the object with aschema.

QUESTION 43

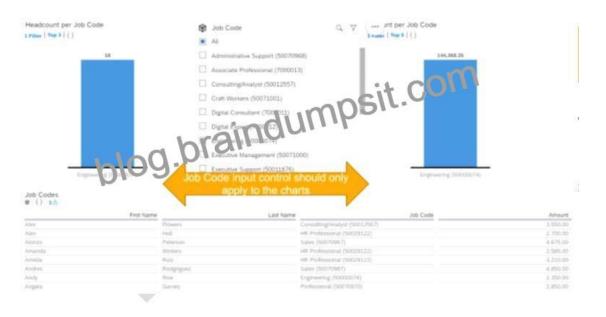
What are the steps to create and assign a date filter to a tile? * 1. Enable the date filter in the tile.

- 2. Access Date Options.
- 3. Configure date type to Date Range.
- 4. Configure the date from/date to.
- 5. Configure end user free selection of date range.
- * 1. Enable the date filter in the tile.
- 2. Create a new date range.
- 3. Configure the Name, label and date from/date to.
- 4. Configure end user free selection of date range.
- * 1. Access Date Options.
- 2. Configure the date type to Date Range.
- 3. Configure the date from/date to.
- 4. Enable the date filter in the tile.
- 5. Configure end user free selection of date range.
- * 1. Create a new date range.
- 2. Configure the Name, label and date from/date to.
- 3. Enable the date filter in the tile.
- 4. Configure end user free selection of date range.

QUESTION 44

You are creating a Story report on Job Classifications. You have configured the chart, table, and input control on the canvas as displayed in the screenshot.

This page was exported from - <u>IT Certification Exam Braindumps</u> Export date: Sat Apr 5 10:23:31 2025 / +0000 GMT



How do you set the input control?

- * Configure it for Linked Analysis.
- * Enable Cascading Effects.
- * Convert it to a Story Filter.
- * Create the corresponding filter on each chart.

QUESTION 45

User A schedules a report in Report Center Scheduler.

What can user A achieve by enabling the Job Completion notification option for a scheduled job in the Report Center Scheduler?

- * An e-mail is sent to the recipient of the report that the report distribution process is complete with the report.
- * A notification appears for the recipient of the report on the home page after the report distribution process is complete.
- * A notification appears for user A on the home page after the report distribution process is complete.
- * An e-mail is sent to user A after the report distribution process is complete.

QUESTION 46

What can you hide from query results using the Edit menu of Detailed Reporting?

- * Duplicate rows
- * Duplicate timestamps
- * Duplicate calculated columns
- D. Duplicate columns

QUESTION 47

You want to create a query that includes information about an employee's current job, as well as information such as name and date of birth.

How do you do this?

Note: There are 2 correct answers to this question.

- * 1. Select Employment from the Category drop down.
- 2. Expand the Global Job Information table.
- 3. Select the applicable job-related fields from Global Job Information.
- 4. Navigate to and expand the Person Category from within the Employment category.
- 5. Expand the Personal Information table.
- 6. Select the applicable personal fields from the Personal Information table.
- * 1. Select Person from the Category drop down.
- 2. Expand the Personal Information table.
- 3. Select the applicable personal fields from the Personal Information table.
- 4. Navigate to and expand the Employment Category from within Person category.
- 5. Expand the Global Job Information table.
- 6. Select the applicable job-related fields from the Global Job Information table.
- * 1. Select Employment from the Category drop down.
- 2. Expand the Global Job Information table.
- 3. Select the applicable job-related fields from Global Job Information.
- 4. Navigate to and expand the User Category from within the Employment category.
- 5. Expand the Employee Information table.
- 6. Select the applicable personal fields from the Employee Information table.
- * 1. Select User from the Category drop down.
- 2. Expand the Employee Information table.
- 3. Select the applicable personal fields from the Employee Information table.
- 4. Navigate to the Employment category from within User and expand.
- 5. Expand the Global Job Information table.
- 6. Select the applicable job-related fields from the Global Job Information table.

QUESTION 48

An administrator creates a new MDF object for storing attachments related to an employees ' dependents. After uploading

some test data, the administrator states they are unable to report on the new data with Advanced Reporting tool in a canvas report. The administrator is working for a client that has already had their system transitioned to Workforce Analytics on SAP HANA.

How can the administrator quickly make the data available for reporting?

- * Use WFA on HANA Data Factory to rebuild the cube.
- * Use Purge Advanced Reporting Metadata Cache Tool.
- * Use Refresh Analytics Permissions Tool.
- * Request a Metadata Refresh from SuccessFactors Support.

QUESTION 49

You are building a performance report. In reviewing the Performance Management schema, you notice that the 2019 Performance Review Table is listed in the Available Data section. You begin the query by adding the Basic User Information table from the User schem a. You notice that the 2019 Performance Review Table is NO longer listed in the Available Data section.

Why is the 2019 Performance Review table NOT in the list?

- * Only related or joined tables appear as available.
- * The table does NOT have a Report Object Configuration Entity record.
- * You do NOT have the data access permission to the schema.
- * You do NOT have RBP permission to the fields of the table.

QUESTION 50

You want to return the quarter to date event records to count terminations.

Which options would you set in the time filter?

Note: There are 3 correct answers to this question.

- * Range Parameters: Period to Date
- * Range Type: dynamic
- * Range Type: fixed
- * Records Returned: Include only records that begin in your defined date range
- * Range period: Actual start/end date of the current quarter

QUESTION 51

What is a prerequisite for using the SuccessFactors standard report templates?

- * The customer must have enabled the templates in Provisioning.
- * The templates must have been downloaded from the Success Store.
- * The templates must have been loaded within Report Center.
- * The customer must have licensed SuccessFactors Employee Central.

QUESTION 52

In addition to any chart filter you may have applied to your chart, which other filters may be affecting the chart filter, due to the Cascading effect?

Note: There are 2 correct answers to this question.

- * Story
- * Table

- * Query
- * Page

QUESTION 53

You create a query using the Basic User Information table. After you add the Proxy Information table, you notice that some of the basic information records are NO longer displayed in the preview.

How do you adjust the query to return the missing records in the preview?

- * Remove the related table and add it using the Show Related Tables command form the Action Menu.
- * Change the join type to Left Outer Join.
- * Remove the related table and select and drag it from the Available Data section.
- * Change the join type to Inner Join.

QUESTION 54

A user wants to build a pivot chart based on a list report that has a run-time filter.

What must the user do?

- * Create a filter group within the run-time filter before building the report.
- * Create the pivot chart after adding the run-time filter.
- * Create the run-time filter before building the report.
- * Create the pivot chart before adding the run-time filter.

QUESTION 55

A manager changed jobs and subsequently lost access to a custom tile-based dashboard.

What functionality would an administrator use to restore access?

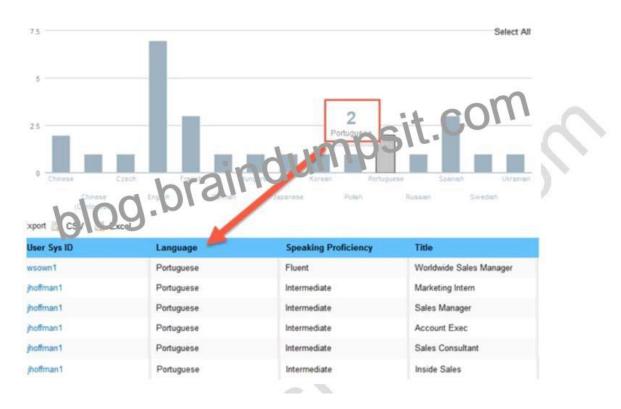
Note: There are 2 correct answers to this question.

- * Dynamic Groups
- * Manage Report Center
- * Role Based permission Groups
- * Role Maintenance

QUESTION 56

The drill-down list of a tile contains more entries than the values displayed in a chart (see attached image).

This page was exported from - <u>IT Certification Exam Braindumps</u> Export date: Sat Apr 5 10:23:32 2025 / +0000 GMT



How do you make the outputs match?

- * Configure a filter to remove the duplicate column.
- * Remove the column that would generate multiple entries per metric.
- * Change the metric calculation from Count to Count distinct.
- * Remove the category assignment field.

Certification dumps SAP Certified Application Associate C_THR92_2211 guides - 100% valid: https://www.braindumpsit.com/C_THR92_2211_real-exam.html]